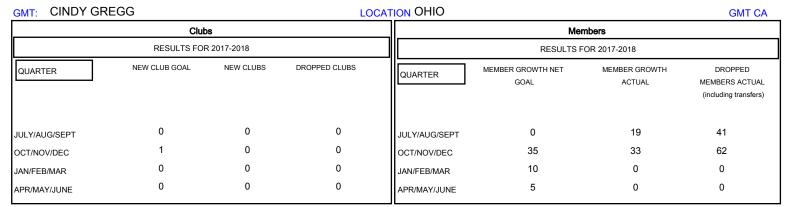
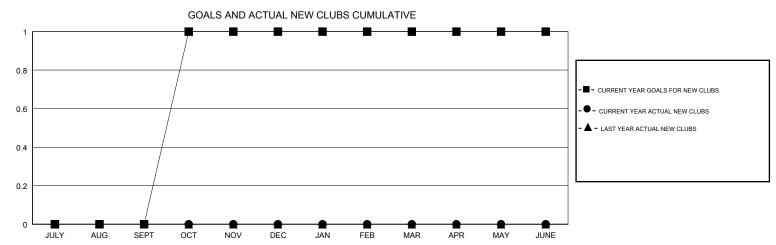


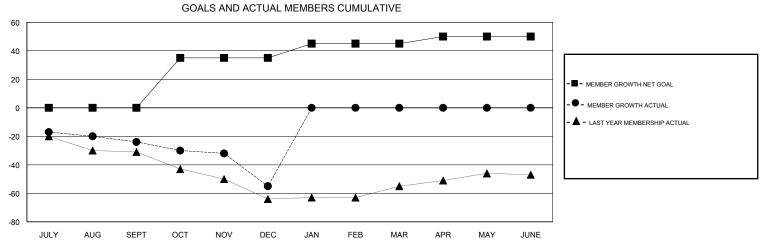
MONTHLY MEMBERSHIP PROGRESS REPORT

District 13 OH2

Results as of: 12/31/2017







DROPPED CLUBS: 0		22 CLUBS OF 55 ADDED 1 OR MORE NEW MEMBERS	GENDER DISTRIBUTION MALE 1,339 (74.72%) FEMALE 453 (25.28%)	
DROPPED MEMBERS			Women Percentage Fiscal Year Goal: 25%	
DECEASED	15	CLICK HERE FOR CUMULATIVE MEMBERSHIP DATA	TOTAL FAMILY UNIT MEMBERS	340
CLUB CANCELLED	0			172
OTHER	88		FAMILY MEMBERS PAYING HALF DUES	
TOTAL	103			